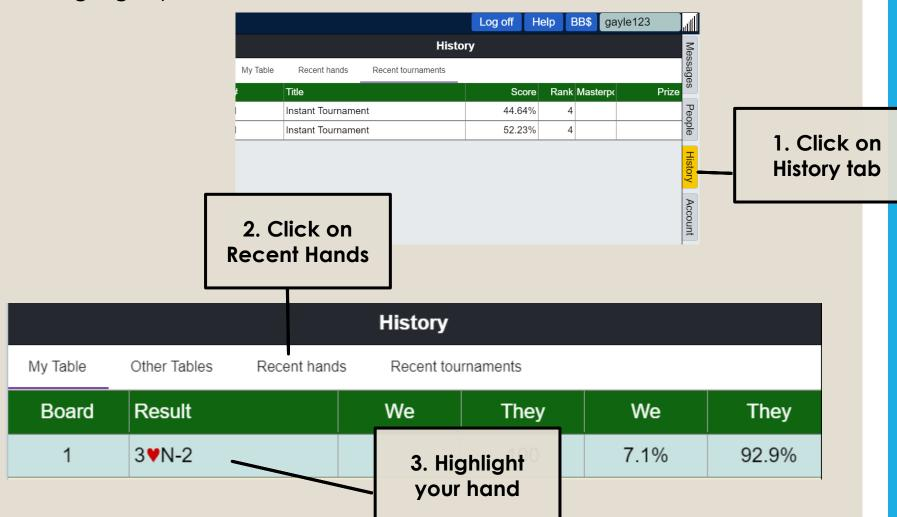


## Put your BBO onto Steroids

- Find the Optimal Contract
- Possible contracts and scores
- Double Dummy card by card replay
- Instant feedback or later
- Run on Windows Desktop

- > Log in to BBO
- 1. Click on History Tab
- 2. Click on Recent Hands
- 3. Highlight your hand



# Have you ever played a hand in BBO and thought?

Could I have made more tricks?

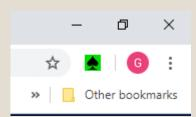
Were we in the right contract?

Should we have sacrificed?

Was there a better lead?

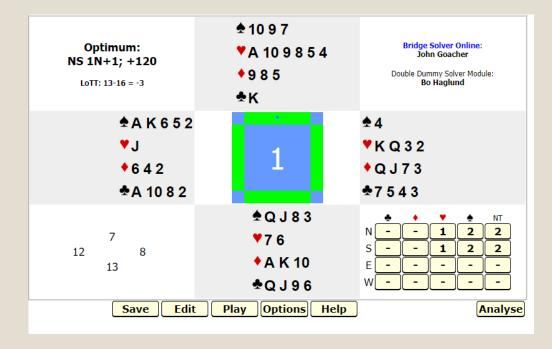
#### > .....Highlight your hand

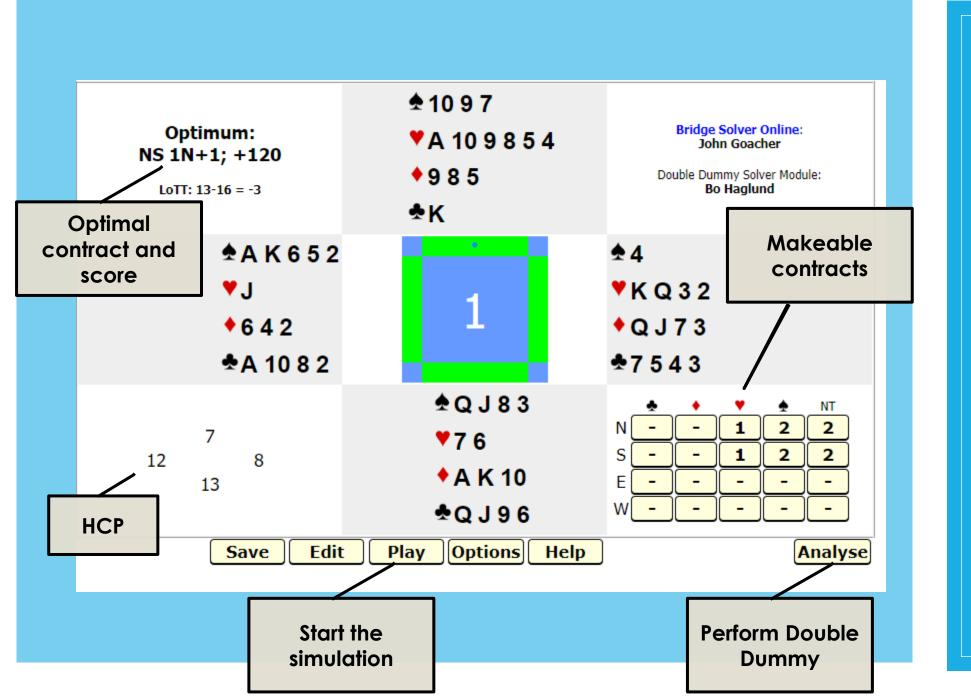




Click on the Bridge Solver Online Icon in the top right hand corner of your browser Chrome

➤ And Bridge Solver opens a new tab in Chrome and shows Double Dummy - all 4 hands.



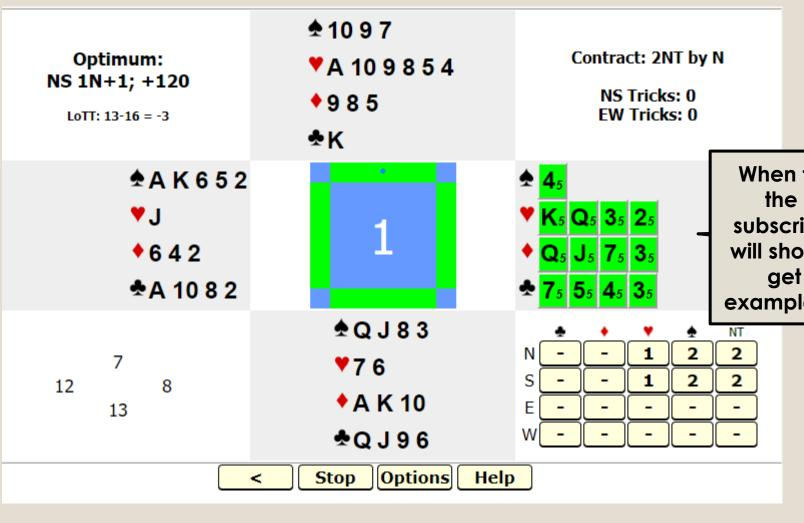


#### Double Dummy

Optimum Contract and score

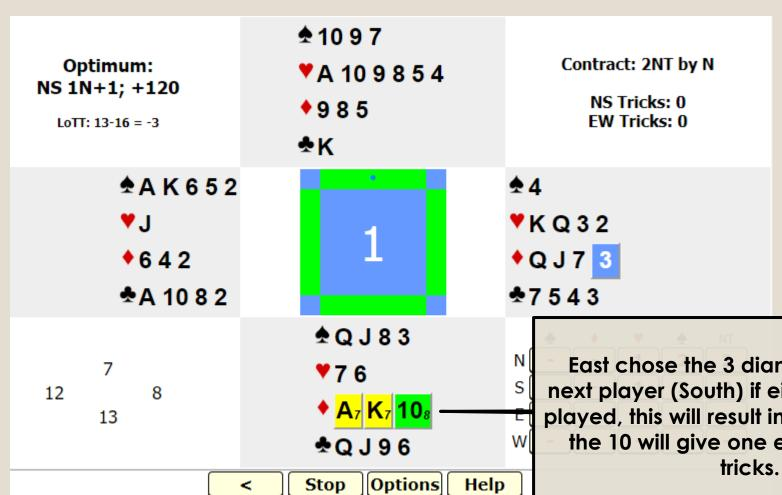
Possible contracts

**HCP** for each Hand



#### Playing through the 2NT by North contract

When the turn comes for each hand, the display will change to have subscripts under each of the cards. It will show the number of tricks you can get if you play this card. In this example, any card will result in 5 tricks.



Playing through the 2NT by North contract

East chose the 3 diamonds. For the next player (South) if either the A or K is played, this will result in 7 tricks whereas the 10 will give one extra trick i.e. 8

- ➤ Have you a Windows desktop?
- ➤ Have you Google Chrome Browser installed. If not, go to your app store and download it.
- Install the <u>Google Chrome Extension</u> for Bridge Solver Online if you already have Google Chrome.
- > You are now ready to use Bridge Solver Online with Bridge Base.
- More Information if you a little bit 'techie'? Go to <u>Bridge</u> <u>Solver Online.</u>

### How to Install

- > Use Bridge Solver Online for hands that you are currently playing.
- > Just click on the hand and then the Bridge Solver Online icon in the top right hand corner of your Google Chrome Browser.

#### Even more fun in Real Time